

# 700 Series Assemble Stand

## **Purpose**

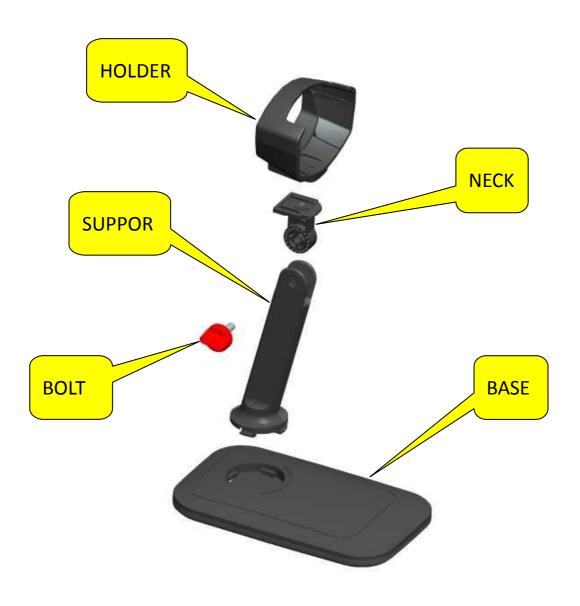
The document is aimed to illustrate the procedure of stand assembly for 700 series scanners.

### Scope

This document is applicable to SG7XX, SG7XXBT, LG7XX, LG7XXBT, IG7XX and IG7XXBT series scanners.

## Components

Each component of the stand is illustrated as following.




Document No: TSSOP121024-1 Version: V1.0 Data: 2012/10/24 Document Name: 700 Series Assemble Stand Technical Support Department

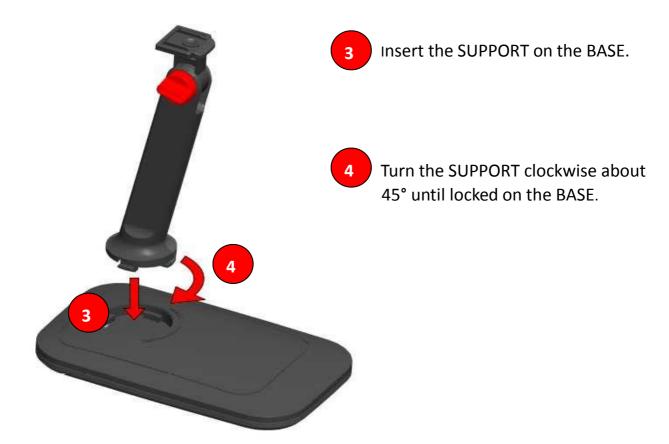


#### **Procedure**

Please follow the procedure below to assemble stand.



- Insert the NECK on the top of SUPPORT.
- Insert and secure the BOLT in the screw hole.



Document No: TSSOP121024-1 Document Name: 700 Series Assemble Stand Version: V1.0 Data: 2012/10/24 Technical Support Department





Attach the HOLDER on the NECK.



Document No: TSSOP121024-1 Document Name: 700 Series Assemble Stand Version: V1.0 Data: 2012/10/24 Technical Support Department